IBM Spectrum Scale Protocol Node Discussion

Spectrum Scale User Group Meeting SC18 – Dallas – Nov 11th, 2018 Tomer Perry, Ulf Troppens

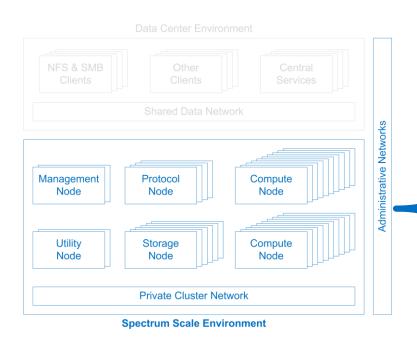
With contributions from Ingo Meents, Michael Diederich, Sandeep Patil, Monica Lemay

Prelude

Question to audience:

- Who uses Spectrum Scale CES?
- Who uses Spectrum Scale CES without Compute Nodes?
- Who uses CNFS?
- Who uses homegrown Samba/CTDB?
- Who uses something different on top of Spectrum Scale for remote access?

Spectrum Scale Environment



- → The Shared Data Network provides remote access to the Spectrum Scale environment.
- The Private Cluster Network connects all components of the Spectrum Scale environment.

Compute Nodes (NSD Clients)

- Run applications to access and analyze data stored in one or more Spectrum Scale filesystems
- Most nodes of a Spectrum Scale environment are Compute Nodes.

Storage Nodes (NSD Server)

Provide the storage capacity for the Spectrum Scale filesystems

Protocol Nodes (Cluster Export Services)

Provide remote access to Spectrum Scale filesystems using NFS, SMB and Object

Utility Nodes (Data Management Nodes)

Dedicated nodes for heavy-weight data management tasks such as backup, tiering, hybrid cloud workflows.

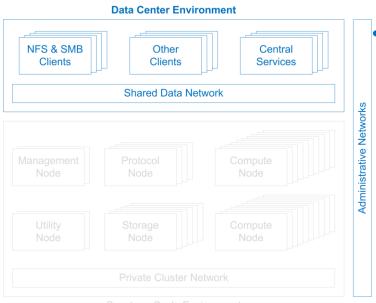
Management Nodes

•

Provides administration services

(e.g., Spectrum Scale GUI, Zimon Collector, Compute Cluster Login Node, Compute Cluster Management Node).

Data Center Environment



Spectrum Scale Environment

→ The Shared Data Network provides remote access to the Spectrum Scale environment.

The Private Cluster Network connects all components of the Spectrum Scale environment.

NFS&SMB Clients

Users and applications accessing data stored on a Spectrum Scale filesystem using NFS and/or SMB

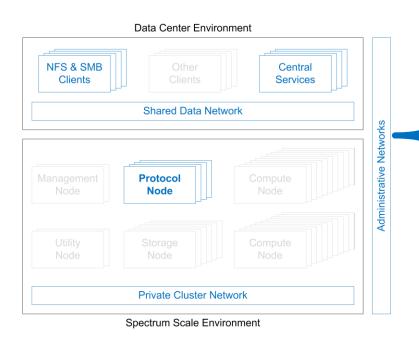
Other Clients

- User and applications accessing data stored on a Spectrum Scale filesystem using other services that are outside the scope of this presentation (e.g., Swift/S3, HDFS, Aspera, rsync, scp, etc.)
- Administrative workstations (e.g. GUI client, REST API client, SSH client, etc.)

Central Services

 External infrastructure services required for the whole solution such as Authentication and ID mapping (e.g. AD, LDAP), Time synchronization (e.g., NTP), Name resolution (e.g., DNS), etc.

CES Protocol Nodes



➔ The Shared Data Network provides remote access to the Spectrum Scale environment.

The Private Cluster Network connects all components of the Spectrum Scale environment.

CES Protocol Nodes for NFS and SMB interact with

- NFS & SMB Clients
- Central Services (e.g. authentication, DNS, NTP)
- Shared Data Center Network
- High-Speed Private Network

This charts deck provides guidance on how to use Spectrum Scale Protocol Nodes in context of a larger Spectrum Scale environment

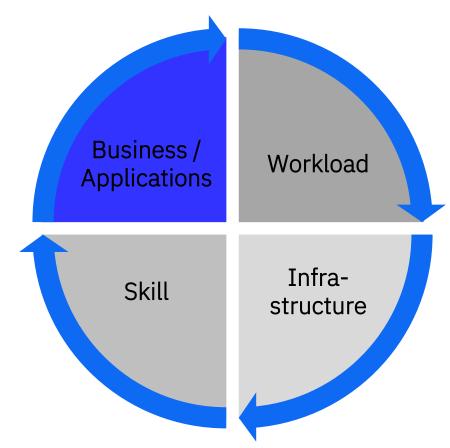
- When to choose Protocol Nodes?
- Software components
- External Dependencies
- Network Requirements
- NFS and SMB Considerations
- Miscellaneous

IBM Software-Defined Storage solutions for unstructured data workloads

IBM Offering	IBM Spectrum Scale & ESS		IBM Spectrum NAS		IBM Cloud Object Storage			
Workloads	Compute Clusters	Big Data analytics, ML/DL	High speed backup & restore	File serving for Virtual Machines	Home Directories / General purpose file serving	NAS for Microsoft Apps	Archive, Content Repository & distribution	Cloud & Native Object Applications
Key capabilities	High Performance		Simple with Native File Protocols		Multi-site and Native Object Storage			

- Spectrum Scale is targeting on HPC, technical computing, analytics and machine learning/deep learning.
- IBM added Cluster Export Services (CES) to Spectrum Scale to support workflows in those fields that have steps that require SMB, NFS or object access.
- Spectrum Scale works very well for selected SMB and NFS workloads.
- Choose Spectrum Scale with Compute Cluster for High Performance workloads (e.g. Genomics Blueprint)
 <u>http://www.redbooks.ibm.com/abstracts/redp5479.html?Open</u>
- Spectrum Scale Protocol Nodes provide NFS and SMB, but Spectrum Scale it is not an Enterprise NAS solution.

Choosing the right solution



- The **business requirements** determine the required **applications**.
- The **applications determine** the generated **workload**.
- The workload determines the required infrastructure.
- The **infrastructure determines** the required **skills**.
- The available **infrastructure and skills determine** the capability to support the **business**.

Contrasting file-based workloads

	Parallel File System		Network Attaches Storage (NAS)		
Workload	Applications	Broad range of scientific applications, big data and analytics, ML/DL, parallel applications	Broad range of office applications, roaming profiles, etc.		
	Scalable Performance	High (large data sets, fast metadata operations, high throughput, low latency)	Medium/Low (average performance and scaling needs)		
	Consistency	Strict (Node see updates from remote nodes immediately)	Eventual (Node may see updates from remote nodes after a delay)		
Infrastructure	Access to clients	Controlled (Limited number of privileged users)	Wild west (End user have root access to laptops, etc.)		
	Client OS Interoperability	Limited (number of operating systems, number of versions, number of architectures)	Flexible (Broad range of different OS versions including very old OS versions and architectures)		
	Predominant Client OS	Linux	Linux, Windows, macOS		
	Protocol	Proprietary (e.g., Spectrum Scale NSD)	Standard (NFS, SMB)		
Ē	Number of clients	Thousands (<16k)	Tens of thousands		
	Network	Private Cluster Network	Shared Data Center Network		
Skills	Deployment Model	Software Defined Infrastructure	Hardware Appliance		
	Client Software	Additional software package for access to parallel filesystem	NFS and or SMB are included in the operating system		
	Admin Skills	System administrators (Deep skills in Linux, networking, system software, etc.)	Storage administrators (Mostly management of storage appliances)		

Contrasting NFS and SMB workloads

		Spectrum Scale Protocols	Enterprise NAS Appliance		
Workload	Use Case	Enable workflows that require occasional access via NFS and or SMB to data stored in Spectrum Scale.	Enable a broad range of NFS and SMB intensive workloads for scientific, business and office applications.		
	Applications	Typically qualified and certified by admin team. Limited 3rd-party application support.	Broad ISV ecosystem with many certified and supported applications (e.g., VDI, Microsoft Exchange)		
	NFS and SMB Features	Mandatory NFS and SMB protocol features are sufficient to support scientific applications.	Support for many optional NFS and SMB features required to support office and business applications.		
	Number of clients	Limited (see NFS and SMB considerations)	Tens of thousands of NFS and or SMB clients		
	Actual Workload	To some degree predictable to admin team.	Mostly unpredictable to the admin team.		
	Concurrent update	Maintenance window required	Mandatory		
ture	Optimization Goal	High performance (dedicated networks, etc.)	Operational efficiency (thin provisioning, etc.)		
	Authentication	Typically a single authentication source (AD or LDAP) is sufficient (managed by same team)	Integration in existing enterprise authentication infrastructure (managed by different team)		
truc	Fast access	High-performance access via Compute Nodes.	No direct access to internal local filesystem.		
Infrastructure	Network	Data Center Network + Private Cluster Network	Data Center Network		
	BackupProprietary (e.g. Spectrum Protect, mmbackup)		Standardized (Built-in NDMP support)		
	Antivirus	Limited support	Many certified antivirus solutions		
Skills	Integration Designed, build and integrated by customer		Designed, build and integrated by appliance vendor		
Ski	Customizability	Software with many configuration options	Appliance with limited configuration options		

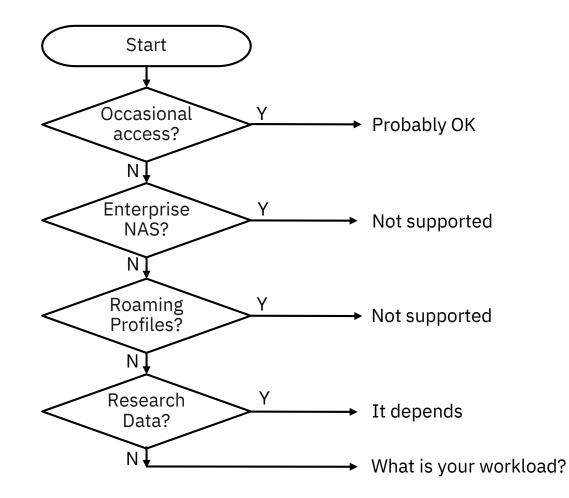
Success Factors

Successful deployments of Spectrum Scale and Spectrum Scale Protocols depend on

- System administrators (Deep skills in Linux, networking, system software, etc.)
- End-to-end skills to architect, implement, operate and troubleshoot the whole Spectrum Scale Environment including software, servers, storage and networks as well as additional functions such as backup, workload scheduling and monitoring
- Capabilities of open source protocol implementations (e.g. Samba, Ganesha) meet the customer requirements
- The trade-offs and limitations of integrating a parallel file system (Spectrum Scale) and open source implementations of NFS (Ganesha) and SMB (Samba) are acceptable for the administrators, the end users and the business owner
- Availability of low latency and high throughput Private Cluster Network (see later section)
- The right workload

Start with a small environment and use elementary features only.
 Acquires skill in a stable production environment.
 Incrementally grow environment and adoption of advanced features.

Postlude



Thank

you!